

¹. C. A. FAPOHUNDA, ². K. A. SHITTU, ³. S. O. ADEROJU, ⁴. A. Y. AKINSANYA

STRENGTH CHARACTERISTICS OF CONCRETE HAVING **CRUSHED BONE AS PARTIAL REPLACEMENT OF FINE** AGGREGATES AT DIFFERENT WATER~CEMENT RATIOS

¹. Department of Civil Engineering, Federal University, Oye-Ekiti, NIGERIA ^{2-4.} Department of Building, Caleb University, Imota, Lagos, NIGERIA

Abstract: This paper reports the results of investigation to find the effects of water cement ratio on some properties of concrete containing crushed cow bone (CCB) as partial replacement of fine sand. Concrete samples containing 20% CCB as replacement of sand were used. The properties investigated are: workability, density and the compressive strength. Slump test and compacting factor test were used to determine the workability while 150 x 150 x 150 mm cubes were used for density and the compressive strength. The water-cement ratios were 0.4, 0.5 and 0.6. The density and compressive strength specimens were tested at 7, 14, 28, 60, and 90 and 120 days of moist-curing. The results showed that: (i) workability, measured in terms of slump loss, increased with watercement ratios, (ii) compacting factor test may be more appropriate as a tool to assess the workability characteristics of the specimens due to the lower value of the factor, (iii) there are possibilities of producing concretes whose densities fall into more than one density ranges as water-cement ratio is increased, (iv) compressive strengths of the specimens decreased with water-cement ratio.

Keywords: Concrete, Fine Aggregate, Crushed Cow Bone, Water-Cement Ratio, Compressive Strength

INTRODUCTION

Concrete has become the most important man-made concrete. construction material in the world produced with instability of the concrete due to the drying four basic components of cement, fine aggregates, shrinkage and reduce the cost of making concrete coarse aggregates and water. Further it is the single because of its cheapness (Duggal, 2008). Unlike most widely used material in the world (Crow, cement, which is factory-made, and which is 2008), whose consumption is surpassed only by produced under controlled and standard conditions water (Mehta and Merman 2009, GEAS, 2010, resulting in uniform properties; Ferrari et al., 2012 and Arezoumandi, et al., 2014). properties vary depend on many factors like size, One of the many reasons for its prominence is the shape, gradations, unit weight, etc. Some of these flexibility it allows to vary part of its composition properties are transferred into the concrete. The either partially or fully for a concrete that is strong properties of aggregates affect the workability of and durable. In some instances cement has either concrete in plastic state. In the hardened state of been partially or fully replaced by some materials like concrete slag, silica fume, rice husk ash, etc. In other conductivity, durability, abrasiveness, and density instances, the aggregates portion (fine or coarse) are influenced by the properties of aggregates. While have been replaced by any of the mentioned the coarse aggregate gives the bulk to the concrete, materials to produce concrete with acceptable the fine aggregate acts as the filler in form of mortar. structural characteristics. Aggregates can be The materials mostly used for fine aggregates are described as granular materials such as sand, gravel, river sand and crushed stones. In other to obtain crushed stone, and blast furnace slag, etc., embedded river sand, difficult dredging and transportation in cement-water paste to form concrete. Aggregates over long distances are involved. Producing crushed usually occupy approximately 60 to 75% of the stones to produced fine aggregates is also costly. volume of concrete or about 70 - 85% by weight. These, added to the need for the conservation of (ACI, 1999). As such, the properties of aggregates natural resources made it incumbent on researchers

greatly affect properties of both fresh and hardened Aggregates reduce the dimensional aggregates properties like strength, thermal

Iniversitatea

FH



ACTA TEHNICA CORVINIENSIS – Bulletin of Engineering

to find alternatives to fine aggregates in concrete MATERIALS AND METHODS production. Materials that have been found to be » Materials suitable alternatives to fine aggregates, usually from The materials used for this investigation are: agricultural and industrial wastes are: groundnut Portland cement, fine aggregates, coarse aggregates, shell (Sada et al., 2013), iron ore tailings (Kumar et crushed cow bone and water. al., 2014, Falade et al., 2013), manufactured fine = aggregates (Goncalves et al., 2007), rice husk (Obilade, 2014), stone powder (Mahzuz et al., 2011), waste glass (Malik et al., 2013). All these have been used by these researchers either for normal weight concrete or lightweight concrete in their investigations. Another waste that is yet to be investigated for its suitability as fine aggregates replacement in concrete is the crushed cow bone. In Nigeria, the annual production of cow bone is estimated to be about 5 million tons, which are not disposed of, thereby constituting properly environmental problems (Falade et al., 2011). Using the cow bone as substitute for fine aggregate, if found suitable will help in cleaning the environment and convert waste to wealth. In concrete works, assuming full compaction, and at a given age and normal temperature, the strength of concrete can be taken to be inversely proportional to the water/cement ratio (Neville and Brooks, 2008). But it is to be noted that at the time this Law, attributed to Abram, was discovered, the materials used for fine aggregates in the production of concrete were either sand or \equiv crushed stone. Substituting fine aggregates with wastes materials other than sand or crushed stone » was not in practice. What is not known is whether the Law could still hold if fine aggregates portion of water-cement ratios on concrete containing crushed concrete mix were substituted with any wastes industrial and agricultural; in this case, crushed cow aggregates. But preliminary investigation on bone. Thus the aim of this work is to investigate the strength developments of concrete 150 mm cube effect of water-cement ratio on strength properties of specimens containing CCB as partial replacement of concrete with crushed cow bone as partial substitute fine aggregates from 0% up to 100% at interval of of fine aggregates. Although Otunyo et al. (2014) 10% were first carried out using the mix in Table 1 had earlier attempted to investigate the possibility of for each batch of concrete produced. The concrete using cow bone as substitute for fine aggregates. mix without CCB served as the control. Strengths Effect of water-cement ratio was not one of the were measured at 7, 14, 28, 60, 90, and 120 days of parameters they considered for investigation as in the moist curing. present work. (2013a,b) and Falade et al (2014) on cow bones were ratios on the concrete samples containing the prein relation to foamed aerated concrete in which determined content of CCB, water-cement ratios of cement was replaced with pulverized cow bone. In 0.4, 0.5 and 0.6 were used. The mixing of all the addition, the investigations carried out by Vu et al., concrete batches was done through concrete mixer 2009, Shamsoo et al., 2012 and Reddy and Rao, 2014 from which 150 x 150 x 150 mm cube specimens in relation to the effect of water-cement ratios on were cast. The cube moulds were greased to make concrete, were not on CCB but were respectively on demoulding easier. Compaction was done using extreme loading concrete, nano-silica concrete, and poker vibrator, after which the specimens were kept high strength self-compacting concrete. The strength in a dry ventilated space and demoulded after properties investigated in this work, using water 24hours. The specimens were then moist-cured in cement ratios of 0.4, 0.5, and 0.6 and at 20% curing tank, filled with water until the day of testing. replacement of fine aggregates with crushed cow Prior to casting of the cube specimens, slump tests bone (CCB) are: workability, density and the were carried out on the concrete specimens. A total compressive strength.

- Cement: The cement used was Ordinary Portland Cement which conformed to BS 12 (1996) and NIS 444-1 (2014) was used for this investigation.
- Coarse Aggregates: Crushed granite of maximum nominal size 20mm was used to produce the concrete used for this work.
- Fine Aggregates: River sand obtained in Ibadan was used as fine aggregates during the execution of this project.
- Crushed Cow Bone (CCB): the cow bones were obtained from the slaughter slab in Ibadan. The bones had been crushed after they were dried and burnt; the muscles, flesh, tissues, intestines and fats having been separated and removed prior to drying and burning. The crushed cow bone was later allowed to undergo sieve analysis so that the fraction passing through 4.75 mm but retained on the sieve size 0.150 mm, compatible with the sand to be replaced, was separated, packaged in bags and stored in cool dry place, which was subsequently used for this investigation.
- Water: The water used in mixing is clean potable water, without any visible impurities.

Mix Proportions & Specimens Preparation

This investigation is to determine the effects of cow bone (CCB) as partial replacement of fine

Also the works of Falade et al In other to investigate the effects of water-cement

number of 594 cube specimens were prepared and = Density and Compressive Strength Tests tested.

 Table 1: Concrete mix for Preliminary Strength
 Development Potential

% CCB in Mix	Mix	W/C Ratio	Cement	Sand (kg)	CCB (kg)	Granite (kg)	Water (kg)
0	1:2:4	0.5	21	41.66	0.00	83.31	8.4
10	1:2:4	0.5	21	37.49	4.17	83.31	8.4
20	1:2:4	0.5	21	33.33	8.33	83.31	8.4
30	1:2:4	0.5	21	29.16	12.50	83.31	8.4
40	1:2:4	0.5	21	25.00	16.66	83.31	8.4
50	1:2:4	0.5	21	20.83	20.83	83.31	8.4
60	1:2:4	0.5	21	16.66	25.00	83.31	8.4
70	1:2:4	0.5	21	12.50	29.16	83.31	8.4
80	1:2:4	0.5	21	8.33	33.33	83.31	8.4
90	1:2:4	0.5	21	4.17	37.49	83.31	8.4
100	1:2:4	0.5	21	0.00	41.66	83.31	8.4

EXPERIMENTATION

Characterization of the Aggregates »

Preliminary investigations were carried out on the aggregates to determine their properties for the purpose of characterization. These properties are: the bulk density, the specific gravity, water absorption capacity, and the mechanical analysis of the aggregates through sieve analysis.

Investigation of Strength development of Concrete » sample with CCB

The strength development of concrete samples containing crushed cow bone (CCB) as partial The specimens used were 150 x 150 x 150 mm replacement of sand was investigated to determine cubes. The average failure load of the three the % replacement at which the strength developed specimens was then divided by the area of the was not significantly different from the concrete specimens to obtain the compressive strength. It is to samples without CCB at moist-curing period of 7,14, be noted here that the weight of each cube was 28, 60, 90, and 120. The mix ratio used was 1:2:4 measured on a digitally displayed ELE International with water cement ratio of 0.4. The sand in the weighing machine before the compressive strength concrete samples was replaced with CCB from 0 to testing process to determine the density of the 100 % at interval of 10%. without CCB served as the control.

Investigation of Effect of Water-cement Ratios RESULTS AND DISCUSSIONS » **Concrete Specimens Properties**

containing the CCB content for the development of physical properties of the fine aggregates used, compressive strength that is comparable with the conducted to characterize the aggregates are control samples, were: workability, density and the presented in Table 2. From Table 2, it can be compressive strength

= The Slump Test

characteristic of the concrete specimens. These are the slump test and the compacting factor test. While the slump test was carried out in accordance with the provisions of BS EN 12350 Part 2: (2000), the Compacting factor test was done in accordance with the provision of BS 1881-103 (1993), also taking into consideration inputs from Bartos et al. (2002).

Compressive strengths were of concrete specimens measured at 7, 14, 28, 60, 90 and 120 days of curing in accordance with BS EN 12390-3 (2009) using a 1,500kN ELE International compression testing machine (Figure 1).



Figure 1: ELE Compression Testing Machine

The concrete samples concrete, which was done in accordance to BS 12350: Part 6 (2009).

» Preliminary Investigation

The concrete properties tested, using samples The results of the preliminary investigation on some observed that the values of bulk density and the specific gravity, the properties that reflect the weight Two methods were used to assess the workability features of a material, for CCB were lower than that of the fine sand.

Properties	ССВ	River Sand
Maximum Aggregate Size (mm)	4.75	4.75
Bulk Density (Kg/m3)	20.5	58.16
Specific Gravity (SSD)	1.67	2.63
Aggregate Crushing Value (%)	30%	23.19
24-hour Water Absorption (%)	3%	0.15
Fineness Modulus	2.44	2.88

Table 2: Physical Properties of Fine Aggregates

ACTA TEHNICA CORVINIENSIS Bulletin of Engineering

The practical implication of this is that a larger strength of the samples containing up to 20% CCB volume of CCB will result for every unit weight of sand replaced, thereby increasing the water demand because of increased surface area. Also, the water absorption capacity of the CCB can be seen to be higher than that of the sand. Thus for the same water-cement ratio, a harsh mix may result from replacing sand with CCB. This may affect the workability. In the same vein, a higher aggregate crushing value obtained for CCB is an indication that CCB may not develop adequate crushing resistance in concrete requiring it, for example, bridge deck and runway. Using the sieve analysis results (Figure 2), the fineness modulus, which is the sum of the total percentages retained on each of a specified series of sieves, divided by 100 was computed to be 2.44 and 2.88 respectively for CCB and sand.

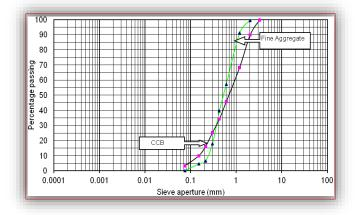


Figure 2: Particle Size Distribution of River Sand and CCB

These values met the requirements of ASTM C 33 specifications for fine aggregates which require fineness modulus not to be less than 2.3 or more than 3.1. Also from Figure 2, it can be observed that the grading for both river sand and CCB is similar. Both can be described as uniform in grading, in which only a few sizes dominate the bulk material. This similarity is further reinforced from the closeness of values of their fineness moduli (Table 2).

Strength Development of Concrete Specimens » with CCB

The results of preliminary investigation to determine the strength development potential of concrete samples containing CCB as partial replacement of sand are shown in Table 3. In Table 3, the figures after the "±" represent the standard deviation and the numbers in the parenthesis represent the statistical t-values to determine how significant is the difference in the compressive strength between the It is obvious in Figure 3 that the workability of the samples with CCB and the control samples. Using a confidence interval of 10%, the statistical table tvalue is ± 2.920 (Kothari and Garg, 2014). From the however at a decreasing rate. For example, between Table 3, up to 20% sand replacement with CCB have the water-cement ratios of 0.4 and 0.5, the increase lower calculated t-values. This suggest that there is was 200%. But between 0.5 and 0.6, the increase no significant difference between the compressive was

as a replacement of fine aggregates and the control samples.

 Table 3: Strength Development of Concrete Samples
 with CCB as Replacement of Sand

%	Curing Age (Days)				
ССВ					
in	28	60	90		
Mix					
0	24.62 ± 1.23	25.38 ± 2.23	28.37 ± 2.11		
10	22.58 ±1.30	23.98 ± 2.45	25.88 ± 2.14		
	(2.721)	(0.989)	(2.013)		
20	20.22 ± 2.95	22.28 ± 2.99	24.19 ± 2.99		
	(2.588)	(1.794)	(2.419)		
30	18.11 ± 2.37	20.20 ± 2.78	23.68 ± 2.68		
	(4.751)	(3.223)	(3.028)		
40	16.28 ± 2.34	19.11 ± 2.56	21.12 ± 2.10		
ч	(6.177)	(4.237)	(6.239)		
50	15.83 ± 2.85	16.29 ± 2.78	19.28 ± 2.01		
50	(5.337)	(5.657)	(7.823)		
60	14.56 ± 2.71	15.89 ± 2.23	16.01 ± 2.11		
00	(6.765)	(7.362)	(10.131)		
70	13.99 ± 2.90	14.78 ± 2.01	15.56 ± 1.99		
	(6.342)	(9.122)	(11.139)		
80	13.01 ± 2.93	13.89 ± 2.23	14.67 ± 1.89		
	(6.851)	(8.914)	(12.534)		
90	12.87 ± 2.83	13.23 ± 2.11	13.78 ± 1.89		
	(7.182)	(9.960)	(12.349)		
100	12.45 ± 2.95	12.78 ± 2.39	12.99 ± 178		
	(7.138)	(9.117)	(14.947)		

Concrete samples containing 20% sand replacement with CCB were produced to evaluate the effects of water-cement ratios on some properties of concrete containing CCB.

» Workability

The results of the workability characteristics of the concrete samples containing CCB as partial replacement of sand with different water-cement ratios are presented Figure 3.

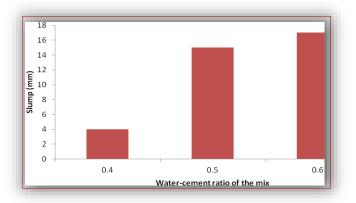


Figure 3: Effect of Water-cement ratio on the slump value of the Concrete Samples

concrete specimens measured in term of slump increased with water-cement ratio. The increase was just 13.33%. In addition to seeming

ACTA TEHNICA CORVINIENSIS Bulletin of Engineering

improvement in workability with water-cement lightweight concrete; those in the range of 2200 ratios, the specimens also exhibited true slump. This 2400 kg/m³ as normal weight concrete, and means that the concrete is cohesive and showed no concrete with densities greater than 2500 kg/m3 are evidence of segregation within the ranges of water- regarded as heavyweight concrete (Falade et al., cement ratios used for this investigation. The results 2011), the following can be observed from Table 5. of the compacting factor test which measures the Table 5: Effect of Water-Cement ratio on the Density of workability by the way of degree of compaction is presented in Table 4 along with the slump values. Despite increasing slump values with water-cement ratios, the values still fall within the range of concrete with very low workability and this makes the compacting factor test the more appropriate (Neville, 2003).

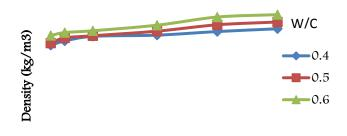
 Table 4: The Slump and Compacting Factor (CF)
 Values for the Specimens

W/C Ratio	Slump (mm)	CF
0.4	5	0.75
0.5	15	0.76
0.6	17	0.77

Though the lower values of compacting factor, increased with water-cement ratios, as can be observed in Table 4, they nonetheless fell within the ranges (0.75 to 0.80) for which compacting factor is suggested as a more appropriate means for assessing workability (Shetty, 2009).

» Density

The results of the density at all the water-cement ratios are presented in Figure 4 and Table 5.



Curing Age (Days) Figure 4: Effects of Water-cement Ratios on the Density of the Specimens

From Figure 4, density of the specimens increased with water-cement ratios. This trend can be explained by the fact that water has been known to aid a more closely-packed internal arrangement of granular materials (Terzaghi et al. 1996). The CCB From Figure 5, it can be observed that the constituent of the mix has the tendency to absorb water, result in loose internal structure and produce dry mix because the cumulative effect of larger surface area and high water absorption than the sand it replaced (Table 2). Thus the effect of higher water higher content is to make more water available to the mix, thereby aiding efficient internal arrangement of grains of sand and CCB leading to the densification apparent then that unlike in the density where of the matrix.

From the knowledge that concrete having densities in the range of 300 - 1950 kg/m³ are classified

the Concrete Samples

Curing Age (days)	0.4	0.5	0.6
7	$1629.63 \pm$	$1662.22 \pm$	1774.82 ±
,	7.86	7.21	7.89
14	$1694.05 \pm$	$1739.26 \pm$	1819.26 ±
14	7.01	7.45	7.99
28	$1762.85 \pm$	1771.85 ±	1845.93 ±
20	8.10	7.89	8.10
60	$1780.74 \pm$	1840.00 ±	1928.89 ±
00	6.99	8.21	8.11
90	1834.07 ±	1934.80 ±	$2050.37 \pm$
30	6.78	8.00	8.15
120	$1875.56 \pm$	$1976.30 \pm$	$2085.93 \pm$
120	7.78	8.02	8.22

All concrete with water-cement ratios of 0.4, at all the curing ages considered, are lightweight concrete. At higher curing days however, specimens have water-cement ratios of 0.5 and 0.6 crossed to normal weight concrete. Thus from this results, there seem to be possibilities for differential densities of concrete specimens into more than one classification as the water-cement ratio is increased.

Compressive Strength >>

The results of the effects of water-cement ratios on the strength development of concrete mix containing CCB as partial replacement of sand are shown in Figure 5.

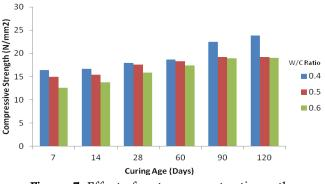


Figure 5: Effect of water-cement ratio on the Compressive Strength of the Specimens

compressive strengths of all the specimens decreased with increasing water-cement ratio at all the curing ages considered. Although one may have expected a situation where the compressive strengths would be with increasing water-cement ratio, considering that the density increased with watercement ratio for this particular mix (Figure 4). It is closeness and efficient arrangement of the grains of the particles are the governing factors, compressive strength development is aggregation of strength

ACTA TEHNICA CORVINIENSIS – Bulletin of Engineering

from three sources, namely (i) strength of the mortar, [7.] (ii) strength of the aggregates particles, and (iii) the bond between the mortar and the aggregates (Neville, 2003). Neville (2003) has shown that at ^[8.] higher water-cement ratios, there is the development of interconnected system of randomly distributed capillary pores throughout the matrix of the mortar. He further stated that these capillary pores made the [10.] mortar porous and reduces its capacity to develop higher strength. Furthermore, Shetty (2009) concluded that at higher water-cement ratios, the [11.] Falade, F., Ikponmwosa, E. E., and Arogundade, A. capacity of the mortar to develop cohesion and internal friction is weakened.

CONCLUSIONS

From the results of this investigation, the authors [12.] conclude that:

- Workability of the concrete samples, measured i) in terms of slump loss, increased with watercement ratios.
- ii) The use of CCB resulted in a dry mix, as such, compacting factor test may be more appropriate as a tool to assess the workability characteristics of the specimens due to the lower value of the factor.
- iii) The use of CCB in concrete will results in concrete with densities falling into more than one density ranges – in terms of classification ~ as water-cement ratio is increased
- iv) The compressive strengths of the concrete specimens with CCB decreased with watercement ratio.
- Water-cement ratios seem to be the only [15.] v) determinant factor that governs the strength development of concrete samples containing CCB.

References

- ACI Committee E 701 "Aggregates for Concrete [1.] (ACI EI - 99)", American Concrete Institute, Farmington Hills, Michigan, United States of America, 1999.
- [2.] ASTM C 33. "Specification for Concrete Aggregates". American Society for Testing of [17.] Materials, Philadelphia, USA, 2003
- [3.] Bartos, P.J.M., Sonebi, M., and Tamimi, A.K. "Workability and Rheology of Fresh Concrete: Compendium of Tests". Cachan Cedex, RILEM, France, 2002.
- [4.]Arezoumandi, M., Smith, A., Volz, J. S. and Khayat, K. H. "An Experimental Study on Shear Strength of Reinforced Concrete Beams With 100% Recycled Concrete Aggregate". Construction and Building [19.] Gonçalves, J. P., Tavares, L. M., Filho, R. D., Materials, Vol. 53, pp. 612-620, 2014.
- [5.] BS 12. "Specification for Portland cement". British Standard Institute, London, 1996.
- [6.] BS 1881-103. "Testing Concrete: Method for Determination of Compaction Factor". British [20.] Standard Institute, London, 1993.

BS EN 12350:2. "Method for Determination of Slump". British Standards Institution, London, 2000.

- BS EN 12350-6. "Testing Fresh Concrete Density". British Standards Institution, London, 2009.
- [9.] 12390~3:2009. "Testing Hardened BS EN Compressive Strength of Test Specimens". British Standard Institute, London, 2009.
- Duggal S. K. "Building Materials". New Age International Limited, New Delhi, Revised Third Edition, 2008.
- "Investigation of Some Structural Properties of Foamed Aerated Concrete. Journal of Engineering Research, Vol. 16, No. 1, pp. 67 – 80, 2011.
- Falade, F. Ikponmwosa, E and Fapohunda, C. "Potential of Pulverized Bone as a Pozzolanic Material". International Journal of Scientific and Engineering Research, Vol. 3, No. 7, pp. 1 - 6, 2012.
- [13.] Falade, Funso, Ikponmwosa, Efe, and Fapohunda, Chris. "Low-Cost Construction Through The Use Of Pulverized Bone Foamed Aerated Concrete (PB-FAC)". The International Institute for Science, Technology, and Education: Journal of Civil and Environmental Research, Vol. 3, No. 10, pp. 108 – 113, 2013a.
- [14.] Falade, Funso, Ikponmwosa, Efe, and Fapohunda, Christopher. "A Study on the Compressive and Tensile Strength of Foamed Concrete Containing Pulverized Bone as a Partial Replacement of Cement". University of Pakistan Journal of Engineering and Applied Science, Vol. 13, pp. 82 -93, 2013b.
 - Falade, F., Ikponmwosa, E, Ukponu, B. "The Potential of Laterite as Fine Aggregate in Foamed Concrete Production". Civil and Environmental Research, Vol. 3, No. 10, pp. 46 – 54, 2013.
- [16.] Falade, Funso, Ikponmwosa, Efe, and Fapohunda, Christopher. "Flexural Performance of Foamed Aerated Concrete Containing Pulverized Bone as Partial Replacement of Cement". Maejo University - Maejo International Journal of Science and Technology, Vol. 8, No. 1, pp. 20 – 31, 2014.
- Ferrari, G., Nussbaumer, W., and Surico, F. (2012). "New Additive for Recycling Returned Concrete with Zero-Impact". In Proceedings of 37th Conference on Our World in Concrete & Structures, Singapore, 2012.
- [18.] GEAS. "Thematic Focus: Resource Efficiency, Harmful Substances and Hazardous Waste, and Climate Change". UNEP (www. unep.org.geas, assessed 12 - 6 - 2015), 2015.
- Fairbairn, E.M. R. and Cunha, E. R. "Comparison of Natural and Manufactured Fine aggregates in Cement Mortars". Cement and Concrete Research, Vol. 37, pp. 924 – 932, 2007.
 - Kothari, C. R. and Garg, G. "Research Methodology and Techniques". New Methods Age International Publishers New Delhi, 3rd Edition, 2014.

- [21.] Kumar, B. N. S, Suhas, R, Shet, S. U, and Srishaila, J. M. "Utilization of Iron Ore Tailings as Replacement to Fine Aggregates in Cement Concrete Pavements". International Journal of Research in Engineering and Technology, Vol. 3, No. 7, pp. 370 – 376, 2014
- [22.] Mahzuz, H. M. A., Ahmed, A. A. M. and Yusuf, M. A. "Use of Stone Powder in Concrete and Mortar as an alternative of Sand". African Journal of Environmental Science and Technology, Vol. 5, No. 5, pp. 381 - 388, 2011.
- [23.] Malik, M. I., Bashir, M., Ahmad, S. Tariq, T. and Chowdhary, U. "Study of Concrete Involving Use of Waste Glass as Partial Replacement of Fine Aggregates". IOSR Journal of Engineering, Vol. 3, No. 7, pp. 8 – 13, 2014.
- [24.] Metha, P.K. and Merman, H. "Tools for Reducing Carbon Emissions Due To Cement Consumption". Structure, pp. 11–15, 2009.
- [25.] Neville, A. M. "Properties of Concrete". Pearson Education, 4th Edition, 2003.
- [26.] Neville A.M. and Brooks J.J. "Concrete Technology". Prentice Hall, Malaysia, 2008.
- [27.] NIS 444-1 "Cement Part I: Composition and Conformity Criteria for Common Cements". Standard Organization of Nigeria, Abuja, Nigeria, 2014.
- [28.] Obilade, I. O. "Experimental Study on Rice Husk as Fine Aggregates In Concrete". The International Journal of Engineering and Science, Vol. 3, No. 8, pp. 9 – 14, 2014.
- [29.] Otunyo, A. W., Umueyo, L. E. and Kingsley, S. "Machine Crushed Cow Bones as a Partial Replacement of Fine Aggregates in Lightweight Concrete". ARPN Journal of Engineering and Applied Sciences, Vol. 9, No. 12, pp. 2799 – 2806, 2014.
- [30.] Reddy, V. M and Rao, M. V. "Effect of W/C Ratio on Workability and Mechanical Properties of High Strength Self Compacting Concrete (M70 Grade)". IOSR Journal of Mechanical and Civil Engineering (IOSR-JMCE), Vol. 11, No. 5, pp. 15 – 21, 2014.
- [31.] Sada, B. H., Amartey, Y. D. and Bako, S. "An Investigation into the use of Groundnut Shell as Fine aggregate Replacement". Nigerian Journal of Technology (NIJOTECH), Vol. 32, No. 1, pp. 54 – 60, 2013.
- [32.] Shamsai, A., Peroti, S., Rahmani, K. and Rahemi, L. "Effect of Water-Cement Ratio on Abrasive Strength, Porosity and Permeability of Nano-Silica Concrete". World Applied Sciences Journal, Vol. 17, No. 8, pp. 929 – 933, 2012.
- [33.] Shetty, M. S. "Concrete Technology". S. Chand and Company Ltd, New Delhi, MultiColour Edition, 2009.
- [34.] Terzaghi, K; Peck, R. B. and Mesri, G. "Soil Mechanics in Engineering Practice". John Wiley, New York, Third Edition, 1996.
- [35.] Vu, X. H., Malecot, Y., Daudeville, L. and Buzaud, E. "Effect of the Water/cement Ratio on Concrete Behavior under extreme Loading". International Journal for Numerical and Analytical Methods in Geomechanics, Vol. 33, pp. 1867 – 1888, 2009.





copyright © University POLITEHNICA Timisoara, Faculty of Engineering Hunedoara, 5, Revolutiei, 331128, Hunedoara, ROMANIA <u>http://acta.fih.upt.ro</u>