^{1.}A. O. AKINOLA, ^{2.}A. OYETUNJI

EFFECTS OF DIFFERENT ENVIRONMENTS ON THE CORROSION PROPERTIES OF WELDED MILD STEEL PLATE

1-Department of Mechanical Engineering, The Federal University of Technology, Akure, NIGERIA

Abstract: The study on the effects of different environment on the corrosion properties of welded mild steel was evaluated using the weight loss analysis method. Chemical analysis was done on the mild steel plate using ARX spectrometer. Three sets of samples were used; two samples were not subjected to any corrosive environment. Two other samples were immersed in 0.3 M NaCl and the last two samples were immersed in water. Results showed that the un-welded samples exhibited greater loss in weight compared to the welded samples; the rates of corrosion of welded samples were observed to be lower in comparison with their un-welded counterparts in their corresponding corrosive environment, and the maximum values of corrosion rates of the samples were obtained for un-welded steel sample immersed in 0.3 M NaCl (1.924344 mg/mm²/yr.); welded steel sample immersed in 0.3 M NaCl (0.509108 mg/mm²/yr.); un-welded steel sample immersed in water (0.001821018 mg/mm²/yr.); and welded steel sample immersed in water (0.000780731 mg/mm²/yr.).

Keywords: environments, corrosion, weight loss, welded and un-welded samples

INTRODUCTION

carbon as a major constituent. Its carbon content falls within the They carried out simulated corrosion tests, wet/humidity test and range 0.10 - 0.25% of low carbon steel. Mild steel is the most hot dust/dry cycle talk test in laboratory conditions. They tested common form of steel and it is the major material used in dynamic behaviour of the corroded specimens dynamically to construction industry due to its low cost. Mild steel have good simulate under the crash test conditions. They exposed the samples strength, hard and can be bent, worked or can be welded into an to changing climatic conditions in terms of humidity. It was also endless variety of shapes for from vehicles to building materials. Its observed that pitting corrosion damage and crack initiation sites unique properties such as low cost, high strength, hardness and were developed and propagated. easy availability, made it to have wide range of applications in many. This research focuses on the evaluation of the effects of different magnets and military equipment (Kumar and Yadav, 2013; Talabi, et analysis method. al., 2014).

The interaction of these materials with their immediate — Materials and equipment environment results in the deterioration of the mechanical The materials used for the experiment include: low carbon steel metallic scale or film (Callister, 2007). This material loss is as a result for the experiment are sodium chloride (NaCl) and distilled water. degradation, destruction or deterioration of a material, usually polishing corrosion is rusting, which is the formation of iron oxides. This type vernier caliper and digital weighing balance. of oxides typically provides oxide(s) or salt(s) of the original metal. — Methods All environments are practically corrosive to some degree. Some examples are air and moisture; fresh, distilled, salt, and other gases The mild steel plate was sectioned into six samples each of equal such as chlorine and ammonia (Fontana, 2007).

Corrosion is a multifaceted phenomenon that adversely affects and deteriorates metals through oxidation. Corrosion degrades the sectioned into two each and welded (using electric-arc welding). useful properties of materials and structures including strength, The six samples were then separated in pairs (each pair containing

(2012) characterized the corrosion resistance in the steel sheets Mild steel is a type of steel alloy that contains a low amount of (Hot dip galvanizing of steel sheets) used in automotive industry.

areas such as vehicle parts, truck bed floors, automobile doors, environments on the corrosion properties of welded mild steel domestic appliances, nut bolt, chains, hinges, knives, armour, pipes, plate for automobile body service application using the weight loss

MATERIALS AND METHOD

properties (such as hardness, toughness, ductility and strength) and alloy of known chemical composition, emery paper of the following physical properties of the materials. In metals, there is actual grades (60, 120, 180, 220, 320, 400, 600, 800, 1200 grits), tong, material loss either by dissolution or by the formation of non-plastic containers, diamond paste, and zinc rod. The chemicals used of corrosion. Corrosion can therefore be regarded as the gradual The following equipment were used for the research: universal machine; metallurgical metals, by chemical reaction with its environment. This is done as a spectrophotometric analyzer; universal hardness tester; cutting result of the electrochemical oxidation of metals in reaction with an machine; grinding machine; digital multi-meter; pH meter; welding oxidant such as oxygen. A common example of electrochemical machine (electric-arc and oxy-acetylene); calibrated cylinder; digital

Sample preparation

sizes (20 mm length by 20 mm thickness). The first three samples were un-welded while the remaining three samples were further appearance, and permeability to liquid and gases. Katundi et al., a welded sample and an un-welded sample) resulting into three

²Department of Metallurgical and Materials Engineering, The Federal University of Technology, Akure, NIGERIA

pairs. The three pairs are M_1 and M_2 as un-corroded samples, S_1 and 0.25%, therefore the steel is a low carbon steel (Degarmo, et al., S_2 as samples immersed in the chloride environment and lastly W_1 2003). and W₂ as samples immersed in water. Samples M₁ and M₂ were purposely set aside just to examine the pre-corrosion microstructure of the steel sample. The sample description is presented in Table 1.

Table 1: Sample Description

Sample	Description	
M ₁	Control sample for pre-corrosion	
	microstructural analysis for un-welded samples	
M_2	Control sample for pre-corrosion	
	microstructural analysis for welded samples	
S ₁	Un-welded steel sample immersed in 0.3 M	
	NaCl	
S ₂	Welded steel sample immersed in 0.3 M NaCl	
W ₁	Un-welded steel sample immersed in water	
W_2	Welded steel sample immersed in water	

Chemical analysis:

The chemical analysis was done on the mild steel plate using ARX spectrometer (Oyetunji, et al. 2013). Corrosion rate determination was done by weight loss method. In order to effectively calculate the corrosion rate of the samples, the initial weights of the samples were taken using the digital weighing balance. Two samples (M₁ and M₂) were not subjected to any corrosive environment for proper comparison. Two other samples (S₁ and S₂) were immersed in 0.3 M NaCl and the last two samples (W₁ and W₂) were immersed in sea water. The corrosion exercise lasted for 61 days and weighed at intervals of 4 days for the samples immersed in the chloride environment and samples immersed in sea water. The corrosion exercise was undertaken at room temperature, and the weight loss of each sample was obtained by calculating the difference between the initial weight and the obtained weight at each interval.

1 in accordance to (Fontana, 2007; Seifedine, 2008) and the results are presented in graphic form and depicted as Figures 1, 2, 3, and 4.

Corrosion Rate;
$$R = \frac{KW}{\rho AT}$$
 (1)

where:

K, a constant,

W, the weight loss of the metal in gram

T, time of exposure (hours)

A, the surface area of the metal exposed (cm²),

P, the density of the metal (kg/m^3) .

RESULTS AND DISCUSSION

The chemical analysis result

The result of the chemical analysis of the as-received mild steel plate is as presented in Table 2.

Percentage of alloying elements = Mn 0.82 + Cr 0.080 + Ni 0.102+ Nb 0.0054 + W 0.0001 + Ti 0.0003 + V 0.0016 = 1.0094 %

From the above calculation, it can be deduced that the steel pipe is a plain carbon steel and definitely not an alloy steel because the percentage sum of all alloying elements is less than 2%. This implies that there is no inherent element to prevent or reduce the corrosion rate of the steel. The carbon content falls within the range 0.1 -

Table 2: Elemental Composition (wt %) of the As-received Mild Steel Plate

Elemental composition	Weight percent (wt%)
С	0.133
Si	0.307
Mn	0.820
Р	0.0061
S	0.0081
Cr	0.080
Ni	0.102
Мо	0.038
Al	0.0036
Cu	0.178
Со	0.0085
Ti	0.0003
Nb	0.0054
V	0.0016
W	<0.0001
Pb	<0.0001
В	0.0007
Sn	0.0063
Zn	0.0042
As	0.0005
Bi	0.0010
Ca	0.0010
Ce	0.0023
Zr	0.0006
La	<0.0001
Fe	98.300

Effects of distilled water and chloride environment on the cumulative weight loss of low carbon steel samples

The corrosion rate of each sample is then calculated using equation S_1 and S_2 were immersed in a chloride environment and Figure 1 show the cumulative weight loss of both samples. Generally, cumulative weight losses of these two samples were said to increase with increasing exposure time.

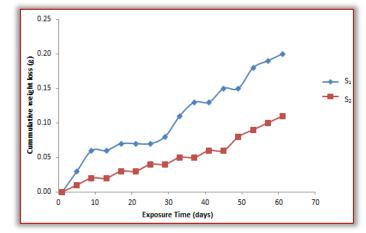


Figure 1: Variation of Cumulative Weight Loss with Exposure Time of Samples Immersed in 0.3 M NaCl

Sample S₁, being an un-welded sample, has a higher cumulative weight loss as the exposure time increases. This means that the weight lost by sample S2 over the specified number of days were much lesser than the weight lost by sample S₁. It can be inferred

resistance to weight loss compared to un-welded sample (S₁), natural water environment. The corrosive nature of the chloride was because the graph shows that the rate at which sample S₂ loses majorly due to the actions of the chloride ions on the steel sample, weight is not as high as the weight loss rate of sample S₁ (Chinwko, but the available oxygen in the water formed a corrosion cell until et al., 2014).

As shown in Figure 2, the cumulative weight loss of samples W₁ and (Chinwko, et al., 2014). W₂ with reference to the exposure time was analyzed with the two samples immersed in sea water. The cumulative weight losses of these two samples increased with increasing exposure time. Figure 4 shows the relationship between the corrosion rates of the 2 shows that sample W₂ (welded) did not lose much weight as samples immersed in chloride environment. It can be seen from the sample W₁ (un-welded). This implies that the overall cumulative figure that both samples S₁ and S₂ exhibited a higher corrosion rate weight loss of sample W₁ is lower than that of sample W₂ which is within the first 10 days compared to the remaining days. This is an indication that the un-welded sample shows a better resistance usually expected holding to the fact that the chloride environment, to the loss of weight when immersed in water. The reason for this in which the samples were subjected, tends to decrease in potency can be traced to the action and effect of welding on the steel over time. However, the corrosion rate of sample S1 was far higher sample, which had positively, affected the microstructural than that of sample S2 because the weldment of sample S2 arrangement of the atoms (Oladele, et al., 2014).

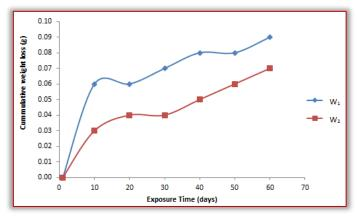


Figure 2: Variation of Cumulative Weight Loss with Exposure Time of Samples Immersed in Distilled Water

Figure 3 shows the comparison among the cumulative weight loss of all samples with distinctive difference between the cumulative weight loss of samples immersed in the chloride environment and samples immersed in distilled water, including welded and unwelded samples.

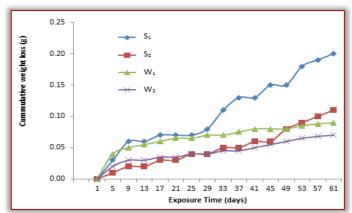


Figure 3: Variation of Cumulative Weight Loss of All Samples with the Exposure Time in Days

Generally, the welded samples (S2 and W2) lost lesser weight compared to their un-welded counterparts (S1 and W1). However, better corrosion resistance as a function of the action of the samples S₁ and S₂ which were immersed in the chloride environment lost much weight compared to samples W₁ and W₂ Although both samples shows a slightly noticeable uniform which were immersed in water. This is due to the fact that the

from the graph that the welded sample (S₂) exhibits a better chloride environment is aggressive and more corrosive than the passive films were formed, and the rate almost became constant

— Effects of chloride environment on corrosion rate of low carbon steel plate samples

undoubtedly acted against the corrosion reaction of the sample compared to the other sample S₁ which had no weldment. In addition, sample S2 was observed to exhibit a more uniform corrosion than sample S₁ with increase in exposure time.

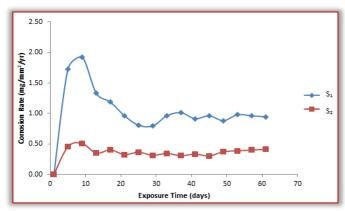


Figure 4: Variation of Corrosion Rate of Samples S₁ and S₂ with the Exposure Time in Days

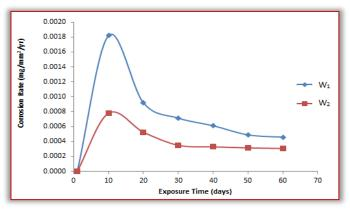


Figure 5: Variation of Corrosion Rate of Samples W₁ and W₂ with the Exposure Time in Days

The rate of corrosion of samples W₁ and W₂ in water can be seen on Figure 5. Sample W₁ (un-welded) exhibited a very low resistance to corrosion when compared to its counterpart (sample W_2 – welded). This is an indication of the fact that the welded sample exhibited a weldment with particular to the effect of the welding electrode. corrosion, however, their corrosion rate was very minimal and did

not exceed 0.0018 mg/mm²/yr. which implies that their rates of corrosion were within the passive extreme. To this end, the mechanical properties of the steels sample will only be slightly affected.

The corrosion rates of all samples were calculated and Figure 6 was plotted. Figure 6 therefore explains the corrosion relationship of all the samples immersed in different corrosive environments. Generally, the corrosion rates of the samples (S₁ and S₂) immersed in the chloride environment were distinctively higher than those References $(W_1 \text{ and } W_2)$ immersed in water. This was mainly due to the actions [1] of chloride ion on steel samples, which is more corrosive than water. These chloride ions react with the Fe²⁺ in the steel sample and hence, form passive corrosive films on the steel samples and these makes the corrosion of mild steel faster in the chloride environment than in water. Moreover, the welded samples were observed to [3] possess a lower corrosion rate when directly compared with their un-welded counterpart immersed in the same corrosive environment (Seidu and Kutelu, 2013).

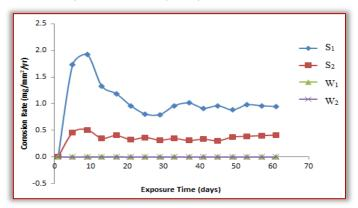


Figure 6: Variation of Corrosion Rate of all Samples with the Exposure Time in Days

CONCLUSIONS

The effects of different environments on the corrosion properties of welded and un-welded mild steel were investigated, and the ^[9] following conclusions were drawn:

- The un-welded samples exhibited greater loss in weight compared to the welded samples. This is due to the fact that [10] the weldment of the welded samples reduced the rate of weight loss in the steel samples.
- The rates of corrosion of welded samples were observed to be lower in comparison with their un-welded counterparts in their corresponding corrosive environment.
- The maximum values of corrosion rates of the samples are S₁ $(1.924344 \text{ mg/mm}^2/\text{yr.}), S_2 (0.509108 \text{ mg/mm}^2/\text{yr.}), W_1$ $(0.001821018 \text{ mg/mm}^2/\text{yr.}), W_2 (0.000780731 \text{ mg/mm}^2/\text{yr.}).$ This implies that samples (S_1 and S_2) immersed in the chloride environment exhibited the higher corrosion rate than samples (W₁ and W₂) immersed in distilled water. The factor responsible for this can be traced to the actions of chloride ions which tends to form passive films on the on the steel samples (S_1 and S_2) unlike the other samples (W_1 and W_2) that corrode uniformly under the influence of water.
- The corrosion behaviour of all the steel samples were within the passive region even-though there was a noticeable discrepancy between the corrosion behavior of samples

~/######

immersed in the chloride environment and the distilled water environment. This implies that because all the values of corrosion rate fell within 0.00030583 mg/mm²/yr. to 1.924344 mg/mm²/yr. (i.e. they did not exceed 5 mg/mm²/yr. because active corrosion is known to be within the range of 10 mg/mm²/yr. – 200 mg/mm²/yr. or greater), the overall corrosion behaviour of the steel samples in the given corrosive environment can be regarded as being Passive.

- Callister, W. D. Jr. (2007). "Materials Science and Engineering: An Introduction", John Wiley and Sons, Inc., New York, Pp 349 – 351.
- Chinwko, E. C., Odio, B. O., Chukwuneke, J. L. and Sinebe, J. E. (2014): "Investigation of the Effect of Corrosion on Mild Steel in Five Different Environments". International Journal of Scientific and Technological Research, Vol. 3, Issue 7, Pp 306 – 310.
- DeGarmo, E. P., Black, J. T., and Kohser, R. A. (2003), "Materials and Processes in Manufacturing" (9th ed.), John Wiley and Sons, Inc.,
- Fontana, M. G. (2007): "Corrosion Engineering", Tata McGraw-Hill Publishing Company Limited, New Delhi, P. 14.
- Katundi, D., Tosun-Bayraktar, A., Bayraktar, E., and Toueix, E. (2012). "Corrosion Behaviour of The Welded Steel Sheets Used In Automotive Industry". Journal Of Achievements In Materials And Manufacturing Engineering, 2012, 38(2), 146-153.
- Kumar, H. and Yadav, K. (2013) "Corrosion Characteristics of Mild Steel Under Different Atmospheric Conditions by Vapour Phase Corrosion Inhibitors". American Journal of Materials Science and Engineering, 2013, Vol. 1, No. 3, 34-39, Science and Education Publishing
- Oladele, I. O., Daramola, O. O. and Oyetunji, A. (2014): "Appropriate Technological Procedures for Fusion Welding of Low Alloy Carbon Steel". Journal of Engineering and Engineering Technology, Volume 8, No. 1, Pp 49 - 53.
- Oyetunji, A., Kutelu, B. J., and Akinola, A. O. (2013). Effects of Welding Speeds and Power Inputs on the Hardness Property of Type 304L Austenitic Stainless Steel Heat Affected Zone (HÁZ). Journal of Metallurgical Engineering (ME), Volume 2, Issues 4. October 2013. www.me-journal Pp 124 -129.
 - Seidu, S. O. and Kutelu, B. J. (2013): "Effect of Heat Treatments on Corrosion of Welded Low-Carbon Steel in Acid and Salt Environments". Journal of Minerals and Characterization and Engineering, Pp.1, 95 – 100.
- Seifedine, K. (2008): "Corrosion Analysis of Stainless Steel". European Journal of Scientific Research, Vol 22, no 4, Pp 508 – 516.
- Talabi, S. I., Owolabi, O. B., Adebisi, J. A., and Yahaya, T. (2014). "Effect of Welding Variables on Mechanical Properties of Low Carbon Steel Welded Joint". Advances in Production Engineering & Management, Volume 9 | Number 4 | 2014 | Pp. 181–186



ISSN: 2067-3809

copyright © University POLITEHNICA Timisoara, Faculty of Engineering Hunedoara, 5, Revolutiei, 331128, Hunedoara, ROMANIA http://acta.fih.upt.ro