

ACTA TEHNICA CORVINIENSIS — Bulletin of Engineering **Tome VIII** [2015] Fascicule 1 [January – March] ISSN: 2067 – 3809

<sup>1.</sup> R. K. ABDULRAHMAN , <sup>2.</sup> I. M. SEBASTINE , <sup>3.</sup> R. A. SURAMAIRY

# REDUCING AND CONTROLLING THE HYDROCARBON EMISSIONS FROM RICH AMINE REGENERATOR UNITS IN THE NATURAL GAS SWEETENING PROCESS: A CASE STUDY AND SIMULATION

<sup>1</sup> Faculty of Engineering, Koya University, Kurdistan Region, IRAQ <sup>2</sup> School of Science and Engineering, Teesside University, UNITED KINGDOM <sup>3.</sup> Faculty of Engineering, Koya University, Kurdistan Region, IRAQ

Abstract: Natural gas has been the most popular fossil fuel in recent years, and the demand for it has been dramatic. In fact, natural gas possesses several useful features: it has a high heating value, it can be utilised as a raw material in several petrochemical industries and it is a cheap fuel source. However, raw natural gas usually contains a variety of non-hydrocarbon components, e.g., acid gases, helium, nitrogen and mercury. Raw natural gas sources with large amounts of acid gases are known as sour gas. Sour gases should be treated and sweetened to meet natural gas pipeline specifications and sale contracts. The amine gas sweetening process is widely utilised in the gas industry, either to reduce or to remove acid gases from sour natural gas streams. Indeed, amine gas sweetening has several advantages over other sweetening processes; it is more economical than other processes, and it operates continuously. Indeed, the global hydrocarbon emissions from the oil and gas industries have been dramatic. Moreover, methane, ethane and propane may be the most obvious gases that are emitted by the natural gas industry. In many cases, these emissions occur from gas processing units, e.g., gas sweetening and gas dehydration processes. In fact, these hydrocarbon gas emissions contribute to global warming and environmental pollution. Moreover, hydrocarbon emissions lead to huge losses of precious hydrocarbons every hour. Therefore, this study aims to study the effects of the solvent circulation rate on the hydrocarbon carryover from the amine gas sweetening using Aspen HYSYS software. The study also used a Murban gas stream in the simulation process because it is loaded with a high concentration of acid gases. The study determined that the amine circulation rate may have significant effects on the hydrocarbon losses during the sweetening process. Moreover, the study also recommended several methods to reduce this effect and the emission, e.g., balancing the amine circulation rate with both the sweetening efficiency and the hydrocarbon emissions.

Keywords: Natural gas sweetening, Murban field, Amine solution, Process simulation, Aspen HYSYS, Process optimisation, Global warming, Hydrocarbon emission, Amine circulation

#### INTRODUCTION

been notable. Indeed, natural gas possesses several advantages, e.g., hydrocarbons emissions (e.g., BTEX and methane) from gas a high heating value, environmental friendliness and low cost. processing plants is of primary importance. Indeed, glycol units have However, raw natural gas may contain several impurities, e.g., water been under scrutiny for some time [2]. However, the amine process vapour and acid gases [1]. Therefore, it should be processed in a has recently been targeted as well. Indeed, switching from coal and natural gas processing plant to either remove or reduce these oil to natural gas fuels could serve as an interim measure to reduce impurities (i.e., natural gas sweetening and dehydration). Indeed, the effects of global climate change caused by greenhouse gas during the operation of these processes large quantities of emissions. Methane is the main greenhouse gases and its content in hydrocarbons (for example, methane and ethane) may be emitted the atmosphere has increased dramatically over the past 300 years into the environment, and these hydrocarbons could be contributing [3]. Amine solutions can absorb a considerable amount of light to the global warming phenomena. In fact, global methane emissions hydrocarbons, e.g., methane, ethane, propane and BTEX. from the natural gas industry have been inadequately recognised and Furthermore, these dissolved hydrocarbons in rich amine solution are quantified in many countries [2]. As a result, in many cases, the obtained via contact with feed gas during the sweetening process. emissions are not well known even at the country level [3]. Indeed, in The rich amine solution with dissolved hydrocarbons is processed in many cases, the emissions from the wellhead and gas processing the amine regenerator unit to recover the lean amine and reuse it in sector are included but emissions from the equipment associated with the sweetening process [3]. In fact, the dissolved hydrocarbons in the

the fractionation of propane, butane, and natural gas liquids were In recent years the demand for and consumption of natural gas have excluded [1]. Due to growing environmental concerns, limiting the



#### **ACTA TEHNICA CORVINIENSIS**

#### - Bulletin of Engineering

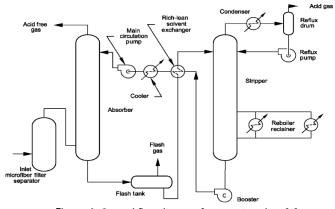
rich amine solution are released in the regenerator's overhead. This The natural gas water content can be estimated using the McKettaoverhead either vents to the atmosphere or feeds a sulphur recovery Wehe Chart [6]. Therefore, the raw natural gas water content is unit. The HC content discharged from the regenerator vent to the approximately 1000 kg/MMstd.m<sup>3</sup> = 128.265 kg/hr. The new natural atmosphere must comply with the recently established stringent gas composition could be calculated and summarised as shown in regulations. For acid gas feeds to a Claus unit, a high HC content may table (2). result in catalyst fouling, a low quality sulphur product, or the need for a more sophisticated burner design. However, many oil and gas companies may release these hydrocarbons into the environment. Amine gas treatment is considered one of the most common processes in petrochemical plants, onshore refineries and offshore natural gas processing plants, as well as other industries [2].

#### BASIC AMINE PROCESS DESCRIPTIONS

The amine process could be considered the most economical and common process in the gas industry sector. This process is uses an alkanamine solution as a chemical solvent to remove acid gases from natural gas streams [7]. Alkanamines possess high affinity toward acid gases, and there are several types of amines that are used in the amine process, e.g., monoethanolamine (MEA) and dimethylamine (DEA). The amine process consists of several operation units: the contactor tower, regenerator tower and heat exchanger [6]. Figure (1) shows a typical amine process.

The chemical reaction of amines with H<sub>2</sub>S and CO<sub>2</sub> are given below:  $2RNH_2 + H_2S = (RNH_3)_2S$ 

 $2RNH_2 + CO_2 = RNHCOONH_3R *R = mono, di, tri-ethanol.$ 





The Murban gas stream composition and operating conditions are show in table (1). Based on the gas composition, it appears that these values were determined on a dry basis. Thus, estimating the water content before the process design or simulation is recommended. Table 1: Murban associated natural gas [4].

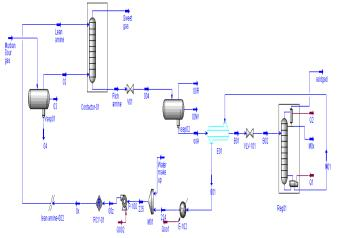
	Component	Mole %				
Murbai	Methane	76.4				
		Ethane	8.1			
Location	United Arab Emirates	Propane	4.7			
Gas density	0.65 Kg/m³	Butane	2.6			
Gas S.G (Air=1)	0.67	pentane	<i>1.9</i>			
Pressure	7000 К.ра	Carbon dioxide	4.5			
Temperature	38 °C	Nitrogen	0.1			
Flow rate	120,000 stdm³/hr	Hydrogen	1.7			
(Assumed)	120,000 Stull1 /III	sulphide				

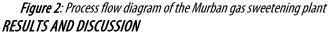
## Fascicule 1 [January – March] Tome VIII [2015]

Component	Mol%	Mwt	Kmol / hr	kg/hr	Mol%
H <sub>2</sub> S	1.7	34.076	91.0145	3101.41	1.69774
CO <sub>2</sub>	4.5	44.01	240.921	10602.9	4.49402
N2	0.1	28.02	5.3538	150.013	0.09987
CH4	76.4	16.02	4090.3	65526.6	76.2984
C2H6	8.1	30.07	433.658	13040.1	8.08923
СзН8	4.7	44.09	251.628	11094.3	4.69375
C4H10	2.6	58.123	139.199	8090.65	2.59654
C5H12	1.9	72.15	101.722	7339.25	1.89747
H <sub>2</sub> O		18	7.12585	128.265	0.13292
TOTAL	100		5360.92	119074	100

#### MURBAN SOUR GAS SWEETENING SIMULATION

The amine gas sweetening plant for Murban sour gas is simulated using Aspen HYSY. DEA is utilised as an aqueous absorbent to absorb acid gases from the sour gas stream. An amine fluid was adopted for the simulation work, and figure (2) shows the Murban sour gas sweetening process. It is important to use an inlet gas separator to remove any undesirable impurities, e.g., solid particulates and liquids. The amine contactor is also an important part of the sweetening plant, and it has certain requirements, for example, stream temperature and pressure. Moreover, the rich amine needs to be regenerate, which could be achieved by installing the amine regenerator after the amine heat exchanger. The installation of a flash tank for the rich amine solution is important to avoid any technical problems that might be caused by rich amine impurities. The water content of the stream should also be considered in the process to maintain the amine concentration during the process. See appendix A (Figures 6-11) for more details of the HYSYS work.





First, the study used a 35 % (w/w) DEA amine solution to perform the sweetening process, which achieved an acceptable sweetening result. Figure (3) shows the relationship between the amine circulation rate

#### **ACTA TEHNICA CORVINIENSIS**

#### Bulletin of Engineering

and the hydrogen sulphide mole percent in the sweet gas stream. Based on figure (5), increasing the DEA circulation rate will lead to an Furthermore, figure (4) shows the relationship between the amine circulation rate and carbon dioxide mole percent in the sweet gas

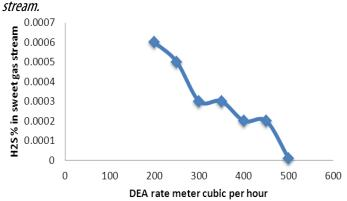
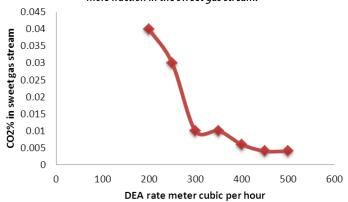
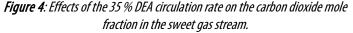


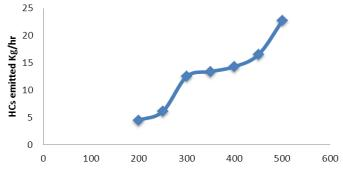
Figure 3: Effects of the 35 % DEA circulation rate on the hydrogen sulphide mole fraction in the sweet gas stream.

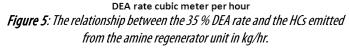




Based on figure 3 and 4, increasing the 35 % DEA circulation rate will lead to an increase the acid gas removal. Moreover, at an amine rate of 400  $m^3$ /hr the amount of H<sub>2</sub>S in the sweet gas was approximately 5 ppm. However, the optimum amine rate is about 300 m<sup>3</sup>/hr, which results in 4 ppm  $H_2S$  in the sweet gas stream, resulting in the optimum liquid residence time on the tray. However, the cost of the amine process should be considered because any increase in the amine rate leads to an increase in the operation cost.

Figure (5) shows the relationship between the amine circulation rate in cubic meters per hour and the hydrocarbons emission from the amine regenerator unit.





## Fascicule 1 [January – March] Tome VIII [2015]

increase in the amount of hydrocarbons emitted from the rich amine regenerator unit. The total hydrocarbon emission at an amine circulation rate of approximately 530 m<sup>3</sup>/hr is quite high, approximately 25 kg/hr. The emissions at 200 m<sup>3</sup>/hr are lower, approximately 5 kg/hr. Thus, a 300-m<sup>3</sup>/hr amine circulation rate is recommended because it achieves an acceptable sweetening result and produces a moderate hydrocarbon emission of approximately 14 kg/hr.



Simulation Basis Manager     Component List     Basis 1 Component List (HYSYS Databanks)     Component List -1 (HYSYS Databanks)	Databank Selection	
Components Fluid Pkgs Hypotheticals Enter PVT Environment	0il Manager RefSYS Assay Manager	Reactions         Component Maps         User Properties           Return to Simulation Environment



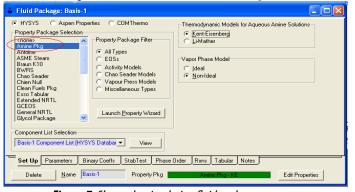
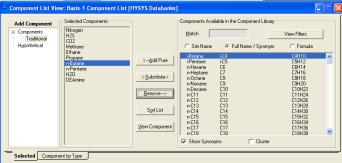


Figure 7: Shows the simulation fluid package manger.



Name Basis-1 Component List



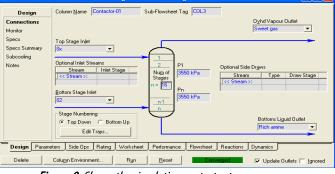


Figure 9: Shows the simulation contactor tower manger.

# **ACTA TEHNICA CORVINIENSIS**

# – Bulletin of Engineering

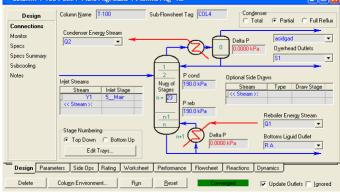
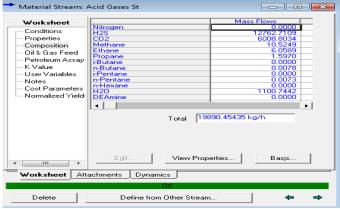


Figure 10: Shows the simulation regenerator tower manger.



*Figure 11*: Shows the material stream for acid gases that were emitted from amine regenerator unit.

#### CONCLUSIONS

This study successfully simulated a Murban gas sweetening process using Aspen HYSYS. Moreover, it attempted to investigate and describe the effects of the lean amine circulation rate on the hydrocarbon emissions or losses from the sweetening process. The Murban gas contained a high concentration of acid gases. Moreover, the simulation work showed high removal of the acids, which met the gas pipeline specifications. A 35 % DEA solution with a 300 m<sup>3</sup>/hr circulation rate achieved optimum gas removal, and the outlet natural gas stream met the gas pipeline specifications. Furthermore, using 35 % DEA is recommended for the process. The amine circulation rate has a significant effect on the hydrocarbon losses from the amine regenerator tower. In other words, increasing the amine circulation rate will increase the hydrocarbon emissions into the environment. Therefore, maintaining a moderate amine circulation rate in the amine gas sweetening process is recommended. Minimising the lean amine circulation rate could reduce the hydrocarbons emissions from amine regenerator unite. Nomenclature

#### RMM Relative Molecular Weight

- H<sub>2</sub>S Hydrogen sulphide
- $CO_2$  Carbon dioxide
- DEA Dimethylamine

BTEX Benzene, toluene, ethylbenzene, and xylenes

#### References

[1.] Junhong, T., Zhengyu,B. and Wu, X. 2008. Geological emission of methane from the Yakela condensed oil/gas field in Talimu

## Fascicule 1 [January – March] Tome VIII [2015]

*Basin, Xinjiang, China. Journal of environmental sciences 20(1), pp. 1055 - 1062.* 

- [2.] Kirchgessner, D. and Lotf, R. 1997. Estimate of methane emission from the US natural gas industry. Chemosphere 35(6), pp. 1356- 1390.
- [3.] Barroso, J., Solis, J., Ballester, J and Pina, A. 2009 Evaluation of methane emissions from polyethylene gas distribution systems at medium pressures. Journal of Natural Gas Science and Engineering 1 (4), pp. 144-153.
- [4.] Roussak, O. and Gesser, H. (2012) Applied Chemistry: A Textbook for Engineers and Technologists. New York: Springer.
- [5.] William, B. and Ghalambor, A. (2007) Petroleum production engineering: a Computer-assisted approach. Oxford: Gulf Professional Publishing.
- [6.] Manning, F. and Thompson, R. (1991) Oilfield Processing of Petroleum: Natural gas. Oklahoma: PennWell Books.
- [7.] Abdel-Aal, K. and Aggour, M. (2003) Petroleum and Gas Field Processing. New York: CRC Press.





copyright © University POLITEHNICA Timisoara, Faculty of Engineering Hunedoara, 5, Revolutiei, 331128, Hunedoara, ROMANIA <u>http://acta.fih.upt.ro</u>