

1. Oluranti Adetunji ABIOLA, 2. Adekola Olayinka OKE, 2. Dare Aderibigbe ADETAN

# THE EFFECT OF FIRING TEMPERATURE ON SOME PHYSICAL PROPERTIES OF OSUN STATE **CERAMIC TILES**

<sup>1.</sup>Elizade University, Department of Automotive Engineering, Ilara—Mokin, NIGERIA

**Abstract:** The work evaluates the effect of firing temperature on the physical properties of ceramic tiles. This was with the view to determine the optimum processing condition for Osun State ceramic tiles. Ceramic raw materials collected from Osun State were batched using clay—feldspar—silica sand blending ratio of 5:4:1, 5:3:2, 5:2:3, 5:1:4, 6:3:1, 6:2:2, 6:1:3, 7:2:1, 7:1:2 and 8:1:1 by weight; and homogeneously mixed. Three replica samples were molded by dry forming and fired at 1200, 1300 and 1400°C and subjected to water absorption, apparent porosity, apparent relative density and bulk density tests in line with the ISO 10545-3 (1996) standard. The results showed that water absorption, apparent porosity, apparent relative density, and bulk density were within the range 10.43 to 15.02%, 22.77 to 30.20%, 2.26 to 3.09 and 1.34 to 1.45 g/cm3 respectively, while the Figures revealed that sample with 60% clay, 30% feldspar and 10% silica sand fired at 1320°C will exhibit the best physical properties. In conclusion, ceramic raw materials collected from Osun State are viable for ceramic tile production.

Keywords: clay feldspar, silica sand, triaxial blend, physical properties, ceramic tiles

#### INTRODUCTION

floors in buildings (Irabor et al., 2014; El Nouhy, 2013; Martin-Marguez et al., 2008; Igbal and Lee, 2000; Abiola et al., 2021). It is essentially a hygienic item with a porous body and a thick layer of white or colorful glaze that is widely used in living rooms, bathrooms, kitchens, hospitals, labs, schools, minerals clay, silica sand, and feldspar are combined to create ceramics, which are inorganic compounds that react According to ISO standard 10545 (1996), the physical survive extremely high temperatures as well as chemical 2008).

Ceramic tiles are characterized by low water absorption, 2007; Bryne, 2008; ISO 10545, 1996). Water absorption is commonly referred to as an indicator of porosity for wall and floor tiles (Chukwudi et al., 2012). Amount, size and MATERIALS AND METHODS distribution of porosity are among the important factors which affect the physical and mechanical properties of compressive strength (Soni et al., 2015). The porosity is and Ay, 2014).

Meanwhile, the properties of any ceramic body are Ceramic tiles are tiles made of a triaxial clay-based dependent on the properties of the raw material and firing combination that are frequently used to cover walls and temperature (Choudhury et al., 2012). Several researchers have reported different triaxial blends as well as diverse optimum firing temperatures for ceramic tiles production. Braganca and Bargmann (2004) reported 1340°C; Amoros et al. (2007) and Idowu, (2014), between 1190 and 1220°C; for El-fadaly (2015) it was between 1190 and 1230°C; The public restrooms, and shopping centers (El Nouhy, 2013). American Ceramic Society (2005) stated 1400°C as the According to lyasara et al. (2014) The three silicate clay maximum firing temperature; while Mathew and Fatile (2014) reported 1218°C as suitable firing temperature.

with one another at the right high temperature. They can properties of any ceramic tile (water absorption, apparent porosity, apparent relative density and bulk density) depend erosion, which many other materials are susceptible to mostly on the amount, size and distribution of particles; (Carter and Norton, 2007; European Commission, 2007; Jung, material composition; and firing temperature (Ozturk and Ay, 2014; Lin and Lan, 2013). Since studies have provided several processing methods for ceramic tiles, it has become usually between 3.3% and 11.1% (Amoros et al., 2007; Griese, imperative to study the effect of material blending ratio and firing temperature on the physical properties of ceramic tiles produced from raw materials collected from Osun State.

The kaolinite clay utilized in this study was gathered from lpetumodu, the administrative center of the Ife North Local ceramic tiles. Tiles with the lowest apparent porosity have Government region of Osun State, Nigeria (Oke and Omidiji, the lowest water absorption, high bulk density and high 2016). Silica sand was gathered at the Isasa River in Osun State, Nigeria, which divides the local governments of connected to the liquid phase during firing and is affected Ayedaade and Ife North. Feldspar was gotten at Osogbo, the by the transformations that occur during sintering (Ozturk capital of Nigeria's Osun State. The three raw materials

<sup>&</sup>lt;sup>2</sup>Obafemi Awolowo University, Department of Mechanical Engineering, Ile—Ife, NIGERIA

## ACTA TECHNICA CORVINIENSIS – BULLETIN OF ENGINEERING TOME XVI [2023] | FASCICULE 2 [APRIL - JUNE]

et al., (2019).

#### — Preparation of materials

The ceramic raw materials were prepared as described by Abiola et al. (2021). Clay, silica sand, and feldspar were thoroughly combined to create a more chemically and physically homogenous substance for producing tiles. Due to many discrepancies regarding the ideal mixing ratio for ceramic materials, the mixing ratios for the raw materials were varied (Braganca and Bargmann, 2004; Amoros et al., 2007; El-Fadaly 2015; Martín-Márquez et al., 2010; Idowu, 2014).

and Danisch's (1993) 10-step tri-axial blending chart was used. Only the ceramic blends with clay-feldspar-silica sand ratios of 5:4:1, 5:3:2, 5:2:3, 5:1:4, 6:3:1, 6:2:2, 6:1:3, 7:2:1, 7:1:2, and 8:1:1 and designated as blends A, B, C, up to J were al. (2008) claimed that firing ceramic tile above the chosen from the chart's potential sixty-six combinations. Due of the fact that ceramic is referred to as a triaxial blend product, thirty blends that contain fewer than three materials were disregarded (Teo et al., 2016; Idowu, 2014; Irabor et al., 2014; Iyasrara et al., 2014; Soni et al., 2015; El Fadaly, 2015). Since clay is the main component used in the creation of ceramic tiles, 26 additional blends with less than 50% clay percentage were also disregarded (Solanki and Shah, 2016; Soni et al., 2015; Irabor et al., 2014; Adindu et al., 2014; El Ouahabi et al., 2014; El Nouhy, 2013; Misra et al., 2013; Manfredini and Hanuskova, 2012; Murray 1999).

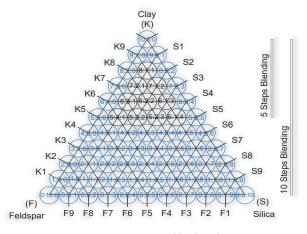


Figure 1: 10 steps triaxial blending chart

Each blend of the ceramic materials, A through J, was compacted to the recommended size for the physical property test sample, 50 x 15 x 15 mm, according to the instructions provided by Bresciani et al. (2004). After forming, the samples were dried by convection in an open laboratory drying oven (model DHG-9101-2A manufactured by Searchtech Instrument) where heated air was circulated around the ceramic samples. Since water should evaporate from a ceramic combination below 100°C, the air around the samples was held at 95°C to remove any water content. The materials were maintained in this condition for 20 hours using the Br.MSME-DI technique where  $P_a$  is the apparent porosity (%);  $m_1$  is the average (2011). It is anticipated that this drying procedure will mass of the dry samples in gram (g);  $m_2$  is the average mass

collected were beneficiated separately as specified by Abiola stop the final product's eventual differential shrinkage, warping, cracking, and deformation.

According to Br.MSME-DI (2011) recommendation, the ceramic samples were heat-treated in the laboratory drying oven at 300°C before firing in order to provide additional drying, vaporize or decompose organic additives and other impurities, as well as remove leftover, crystalline, and chemically bound water. According to the plan put forth by Br.MSME-DI (2011), the ceramic samples were kept in the kiln for 20 hours at a constant temperature of 300°C. The ceramic samples were removed from the kiln after this time, allowed to naturally cool at room temperature, then fired in To predict the mixing ratio of ceramic ingredients, Norsker a furnace (model XD–1700M manufactured by Zhengzhou Brother Furnace Company, China). The fire temperatures employed for the experiment were 1200, 1300, and 1400°C. These temperatures were used because Martn-Márquez et vitrification range will result in a drastic fall in the physical properties due to the forced expulsion of trapped gases, resulting in bloating and blisters and Abiola and Oke (2017) claimed that Ipetumodu clay begins to disintegrate at 1450°C. Additionally, as the American Ceramic Society (2005) states that the highest sintering temperature for the manufacture of ceramic tiles is 1400°C, which value was chosen as the maximum firing temperature as well. To assess the behavior of the local tiles made below the recommended maximum firing temperature for ceramic products, lower temperatures (1200°C and 1300°C) were necessary. This was because many researchers had suggested sintering temperatures ranging from 1190 to 1340°C. (Braganca and Bargmann 2004; Amoros et al., 2007; Idowu, 2014; Mathew and Fatile, 2014; El-fadaly, 2015). To guarantee that the samples' cross-sections were heated to the same temperature, the samples were kept at the appropriate firing temperatures for around an hour (Abeid and Park, 2018; Ashby, 2005). Following that, the samples were held in the kiln for a cycle of at least 18 hours where it was cooled, in line with Br. MSME-DI (2011).

## Physical properties test

The ceramic tiles were removed from the kiln after cooling and tested for water absorption, apparent porosity, and apparent relative density in accordance with the recommendations of Abiola et al. (2021) and ISO 10545-3 (1996).

The water absorption was calculated from equation (1):

$$A_{w} = \frac{m_2 - m_1}{m_1} \times 100\% \tag{1}$$

where  $A_w$  is water absorption (%);  $m_1$  is the average mass of the dry samples in gram (g); and  $m_2$  is the average mass of the wet samples in gram (g) (ISO 10545-3, 1996). Apparent porosity was calculated from equation (2) as:

$$P_a = \frac{m_2 - m_1}{m_2 - m_3} \times 100\% \tag{2}$$

of the wet samples in gram (g); and  $m_3$  is the average mass reduces or eliminates pores within the ceramic article, of the suspended samples impregnated by boiling water in thereby, reducing the article's porosity and its tendency to gram (g) (ISO 10545-3, 1996).

Meanwhile, apparent relative density was calculated using The general increase in water absorption for all samples as equation (3) (ISO 10545-3, 1996) as:

$$RD_a = \frac{m_1}{m_1 - m_3} \tag{3}$$

where  $RD_a$  is the apparent relative density;  $m_1$  and  $m_3$  are the same as in equation (2) (ISO 10545-3, 1996).

Bulk density was determined using equation (4) as:

$$BD = \frac{m_1}{V} \tag{4}$$

where BD is the bulk density, in  $g/cm^3$ ;  $m_1$  is the average mass of the dry samples in gram (g); and V is the exterior volume of the sample, in cm<sup>3</sup> (ISO 10545-3, 1996).

#### Experimental design

The experiment was created using Design Expert 6.0.8 than 10% can be used as wall tiles and the majority of Portable using the surface response approach. In order to determine the impact of firing temperatures (1200 oC, 1300 oC, and 1400 oC) and triaxial blend ratios (5:4:1, 5:3:2, 6:2:2, 6:1:3, 7:2:1, 7:1:2, and 8:1:1) on the physical properties (water absorption, apparent porosity, apparent relative density, and bulk density) of ceramic tiles, a two-factor design matrix linear model was used. Design matrix of sixty (60) and 10.88% respectively which falls within the ISO standard experiments design for two factors were used on each combination of firing temperature and blending ratio for physical properties.

#### **RESULTS AND DISCUSSION**

### — Water absorption

The results of the physical properties tests are as seen in Figure 2. Water absorption decreased with increased temperature and later reduced with continued increase in temperature.

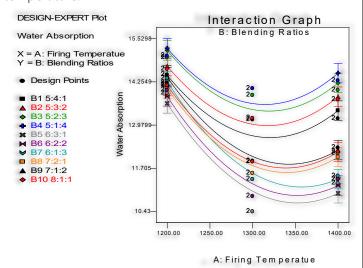


Figure 2: Water absorption of the ceramic tile samples fired at different temperatures The reduced water absorption with increased temperature could be due to the liquid phase formation at high temperature and densification as the sample cools to room temperature (Alves et al., 2015; Kimambo et al., 2014). The liquid phase that is formed fills the pores and decreased the porosity (Viruthagiri et al., 2009). Thus, increased temperature

absorb water. (Soni et al., 2015).

firing temperature rises from 1300°C to 1400°C may be due to bloating which takes place as a result of the expansion of gases enclosed in the pores; this causes the increase in porosity (Kimambo et al., 2014; Hettiarachchil et al., 2014). In addition, the high firing temperature can cause mullite crystals to become coarse and decrease densification and hence increase water absorption (Kimambo et al., 2014).

Ceramic tiles, characterized by low water absorption between 3.3% and 11.1% is the most important physical property for ceramic tiles mostly used as floor tiles (Amoros et al., 2007; Bryne, 2008; ISO 10545, 1996). According to technical standards, the tiles with water absorption higher standard wall tiles have glazed porous bodies with water absorption between 10% and 20% (Kimambo et al., 2014). Thus, the tiles produced in this study (with water absorption in the range 15.02–10.43%) are suitable wall tiles.

Figure 2 shows that only the ceramic samples "E" and "F" fired at temperature 1300°C have water absorption 10.43% and 15.02% been the maximum recorded for sample D fired at 1200°C. Meanwhile Idowu (2014) recorded a much higher water absorption of 20% with ceramic tiles produced from clay, silica sand and feldspar collected from Ifon, Igbokoda and Ijero respectively while Mathew and Fatile (2014) recorded a much better water absorption of between 0.2% to 0.38% with material collected from Ijero, Ajaokuta and Okpella. Oqundare et al., (2015) alighted a similar result (water absorption: 0.9% – 3.9%) with porcelain tiles produced materials collected form liero and Okpella. The water absorption of 5.61% to 17.12% was recorded in the study of Chukwudi et al., (2012) while Soni et al., (2015) recorded 0.9% to 5.9% in its study. El-Nouhy (2013) collected 14 different ceramic tile samples produced in Egypt and found all the samples to have water absorption ranging from 8.5% to 16.0%.

#### Apparent porosity

The results in Figure 3 show that the behaviour of apparent porosity is similar to water absorption (Soni et al., 2015) as they both generally decreased with increased temperature and later increased with continued increase in temperature. The reduced apparent porosity with increased temperature could also be due to the liquid phase formation at high temperature and densification as the sample cools to room temperature (Alves et al., 2015; Kimambo et al., 2014) as explained for water absorption.

Figure 3 shows the minimum and maximum apparent porosity recorded as 22.77% for sample E fired at 1300°C and 30.20% for sample D fired at 1200°C respectively. The result is similar to the findings of Chukwudi et al., (2012); Ogundare et al., (2015); and Soni et al., (2015) which recording apparent

## ACTA TECHNICA CORVINIENSIS - BULLETIN OF ENGINEERING TOME XVI [2023] | FASCICULE 2 [APRIL - JUNE]

for samples fired at 1200°C; 1250°C; and 1350°C respectively. The apparent porosity established by El–Nouhy (2013) in his study ranged from 17.5% to 27.5%.

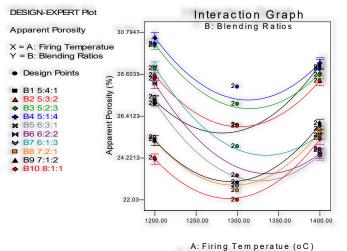


Figure 3: Apparent porosity of the ceramic tile samples fired at different temperatures The values of the apparent porosity of all the ceramic samples were found to decrease with an increase in firing temperature and later increase with further increase in temperature as shown in Figure 3. The increase in apparent porosity at higher firing temperature is believed to be caused by bloating which takes place as gas is expelled from the matrixes, thereby resulting in increased apparent porosity (Kimambo et al., 2014; Matin-Marguez et al., 2008). The increase in the apparent porosity with further increase in firing temperature from 1300°C to 1400°C may be due to increase in fluxing oxides, Na2O and K2O and feldspar content in the tiles (Kimambo et al., 2014; El Nouhy, 2013; Matin-Marquez et al., 2008).

#### Apparent relative density

The apparent relative density for samples A, E, G, H, I and J shown in Figure 4 increased as firing temperature increases.

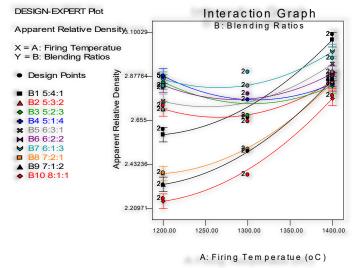


Figure 4: Apparent relative density of the ceramic tile samples fired at different temperatures

This is similar to the submission of Choudhury et al., (2012) and Zabotto et al., (2012). It could be seen with the samples

porosity of 11.29% to 31.32%; 11% to 16%; and 5% to 26% that feldspar has a direct relationship with the apparent relative density as increased feldspar result in increased apparent relative density. This is in line with the result of Chao et al., (2010) and could be due to bloating in the matrixes. The increase in the apparent relative density of the ceramic samples with increased firing temperature could also be an indication that cation concentration is increased as increased cation within the matrix will cause increase apparent relative density (Zabotto et al., 2012).

#### Bulk density

The bulk density of ceramic samples reduced with increased firing temperature as shown in Figure 5. The lower bulk density at higher firing temperature may be attributed to bloating which takes place as gasses are expelled from the matrices to cause the increase in porosity (Kimambo et al., 2014). Sample D fired at 1400°C has the least bulk density when compared to the rest of the samples. This is because the bulk density of any ceramic article decreases with a decrease in the feldspar content. The feldspar which is a fluxing oxide helps in the production of liquid phases which fill the pores and increase the bulk density of the ceramic body (El Nouhy, 2013). The bulk density of the ceramic body attains its maximum level when the available liquid phase is enough to block the open pores (Kimambo et al., 2014).

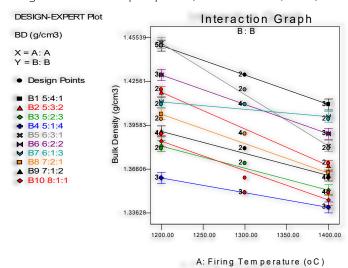


Figure 5: Bulk density of the ceramic tile samples fired at different temperatures

#### CONCLUSION

There is appreciation in the physical properties of ceramic tiles as firing temperature increases from 1200°C to just above 1300°C and these properties deteriorate with a further increase in temperature. Therefore, the ceramic sample will attain the best physical properties at about 1320 °C (as can be deduced from the Figures).

The ceramic sample produced from Osun State raw materials in this study will be suitable for wall tiles since the water absorption is between 10% and 15%.

#### References

Abeid, S. and Park, S.E.: Suitability of vermiculite and rice husk ash as raw materials for production of ceramic tiles. International Journal of Materials Science and Applications, 7 (2), 39–48, 2018.

## ACTA TECHNICA CORVINIENSIS – BULLETIN OF ENGINEERING TOME XVI [2023] | FASCICULE 2 [APRIL – JUNE]

- Abiola, O.A. and Oke, A.O.: Carbonised palm kernel shell effect on the physico chemical properties of clay-sand mixture. Journal of Applied Science, Engineering and Technology, 17 (1), 17–23, 2017.
- Abiola, O.A.; Oke, A.O.; Omidiji, B.V. and Adetan, D.A.: The effect of [3] beneficiation on some properties of Osun State ceramic raw materials. Journal of Casting & Materials Engineering, 3 (3), 62–66, 2019.
- Abiola, O.A.; Oke, A.O.; Omidiji, B.V. and Adetan, D.A.: The effect of raw materials on some properties of Osun State ceramic tiles. Journal of Engineering studies and Research, 27(1), 7-12, 2019.
- Adindu, C.I.; Moses, J.; Thaddeus, C.A. and Tse, D.T.: Exploring ceramic raw materials in Nigeria and their contribution to nation's development. American [26] Journal of Engineering Research, 3 (9), 127–134, 2014.
- Alves, H.J.; Melchiades, F.G. and Boschi, A.O.: Effect of feldspar particle size on the porous microstructure and stain resistance of polished porcelain tiles. Journal of the European Ceramic Society, 32, 2095—2102, 2012.
- Amoros, J.L.; Orts, M.J.; Garcia—Ten, J.; Gozalbo, A. and Sanchez, E.: Effect of [28] the green porous texture on porcelain tile properties. Journal of the European Ceramic Society, 27, 2295–2301, 2007.
- Ashby, M.F.: Materials selection in mechanical design, Third Edition, Pergamon [29] Press, Butterworth—Heinemann Linacre House, Jordan Hill, Oxford, 2005.
- Braganca, S.R. and Bergmann, C.P.: Traditional and glass powder porcelain: Technical and microstructure analysis. Journal European Ceramic Society, 24 (8), 2383-2388, 2004.
- Bresciani, A.; Ricci, C. and Imola S.: Innovative process for ceramic tile manufacturing by double pressing with continuous precompaction. Castlelon, p. 49-60, 2004.
- Br. MSME—DI: Ceramic glazed wall tiles, small scale production enterprise. W.B.S.I.D.C Industrial Estate, J.P. Avenue, Durgapur—12, p. 1—18, 2011.
- F.: **Properties** of Ceramic 2008. http://www.thetileryatp.com/assets/files/press/A6 Tile Properties.pdf.
- Carter, C.B. and Norton, M.G.: Ceramic materials: Science and engineering. First Edition, Springer-Verlag, New York. p. 3 - 4, 2007.
- [15] Chao, S.; Petrovsky, V. and Dogan, F.: Effects of sintering temperature on the [34] microstructure and dielectric properties of titanium dioxide ceramics. Material Science, 45, 6685-6693, 2010.
- [16] Choudhury, S.; Bhuiyan, M.A and Hoque, S.M.: Effect of sintering temperature [35] on apparent density and transport properties of NiFe2O4: Synthesized from nano size powder of NiO and Fe2O3. Int. Nano Lett. 1 (2), 111—116, 2012.
- Chukwudi, B.C.; Ademusuru, P.O. and Okorie, B.A.: Characterization of sintered [36] ceramic tiles produced from steel slag. Journal of Minerals and Materials Characterization and Engineering, 11, 863–868, 2012.
- [18] El—Fadaly, E.: Characterization of porcelain stoneware tiles based on solid ceramic wastes. International Journal of Science and Research, 4 (1), 602–608,
- El Nouhy, H.A.: Assessment of some locally produced Egyptian ceramic wall tiles. Housing and Building National Research Center Journal, 9, 201–209, 2013.
- [20] El Ouahabi1, M.; Daoudi, L.; De Vleeschouwer, F.; Bindler, R. and Fagel, N.: Potentiality of clay raw materials from northern Morocco in ceramic industry: Tetouan and Meknes areas. Journal of Minerals and Materials Characterization and Engineering, 2 (3), 145–159, 2014.
- [21] European Commission: Reference document on best available techniques in the ceramic manufacturing industry, 2007. http://eippcb.jrc.es.
- Griese, B.: Porcelain in the ceramic tile industry. Tilt Council of North America's [41] Product Performance Testing Laboratory, 70-73, 2007.

- https://www.tcnatile.com/images/pdfs/ Porcelain%20in%20the%20Ceramic%20Tile% 20Industry.pdf.
- [23] Hettiarachchi1, P.; Wickramasinghearachchi, R.C. and Pitawala H.M.T.G.A.: A comparison of fluxing effects of granite and feldspar on red clay body composition. Journal of Geological Society of Sri Lanka, 16, 101–108, 2014.
- [24] Idowu, I.O.: Production of vitrified porcelain tiles using local raw materials from southwestern Nigeria. Journal of Emerging Trends in Engineering and Applied Sciences, 5 (6), 421–428, 2014.
- Igbal, Y. and Lee, W.E.: Microstructural evolution in triaxial porcelain. Journal of [25] American Ceramic Society, 83 (12), 3121–3127, 2000.
- Irabor, P.S.A.; Jimoh, S.O, and Omowumi, O.J.: Ceramic raw materials development in Nigeria. International Journal of Scientific and Technological Research, 3 (9), 275-287, 2014.
- [27] ISO 10545: EN ISO norms for ceramic tiles — Testing methods, 1996. www.norfloor.no/media/wysiwyg/DIY/ISO\_10545-2.pdf.
- lyasara, A.C.; Joseph, M. and Azubuike, T.C.: The use of local ceramic materials for the production of dental porcelain. American Journal of Engineering Research, 3 (9), 135–139, 2014.
- Jung, P.: Quality Control: Preparation of Samples for XRF Analysis. The article was written for Retsch Inc., Newtown, PA. p. 23–27, 2008.
- [30] Kimambo, V.; Philip, J.Y.N. and Lugwisha, E.H.: Suitability of Tanzanian kaolin, quartz and feldspar as raw materials for the production of porcelain tiles. International Journal of Science Technology and Society, 2 (6), 201–209, 2014.
- [31] Lin, K.L. and Lan, J.Y.: Water retention characteristics of porous ceramics produced from waste diatomite and coal fly ash. Journal of Clean Energy Technologies, 1 (3), 211–215, 2013.
- [32] Manfredini, T. and Hanuskova, M.: Natural raw materials in "traditional" ceramic manufacturing. Journal of the University of Chemical Technology and Metallurgy, 47 (4): 465-470, 2012.
- Martín-Márquez, J.; Rincón, J. Ma. and Romero, M.: Effect of firing [33] temperature on sintering of porcelain stoneware tiles. Ceramics International, 34, 1867-1873, 2008.
- Martín-Márquez, J.; Rincon, J. Ma. and Romero, M.: Mullite development on firing in porcelain stoneware bodies. Journal of the European Ceramic Society, 30 (7), 1599-1607, 2010.
- Mathew, G.O. and Fatile, B.O.: Characterization of vitrified porcelain tiles using feldspar from three selected deposits in Nigeria. Research Journal of Recent Sciences, 3 (9), 67–72, 2014.
- Misra, S.N.; Machhoya, B.B. and Savsani, R.M.: Thermo physical characteristics of vitrified tile polishing waste for use in traditional ceramics—an initiative of CGCRI, Naroda centre. International Conference on Ceramics, Bikaner, India. International Journal of Modern Physics: Conference Series, 22, 118–133, 2013.
- [37] Murray, H.H.: Applied clay mineralogy today and tomorrow. Clay Minerals, 34, 39 - 49, 1999.
- Norsker and Danisch: Glazed for the self-reliant potter. Publication of the Deutsches Zentrum für Entwicklungstechnologien, Germany, 1993.
- [39] Ogundare, T.; Fatile, O. and Ajayi, O.: Development and characterization of parian bodies using feldspar from two selected deposits. Leonardo Electronic Journal of Practices and Technologies, 27, 147–156, 2015.
- [40] Oke, A.O and Omidiji, B.V.: Investigation of same moulding properties of a Nigeria clay—bonded sand. Archives of Foundry Engineering, 16 (3), 71–76,
- Ozturk, Z.B. and Ay, N.: Investigation of porosity of ceramic tiles by means of image analysis method. Journal of Ceramic Processing Research, 15 (6), 393— 397, 2014.

## ACTA TECHNICA CORVINIENSIS – BULLETIN OF ENGINEERING TOME XVI [2023] | FASCICULE 2 [APRIL – JUNE]

- [42] Solanki, K.M. and Shah, S.R.: Analysis of drying process in ceramic tiles industries. International Journal of Advance Research and Innovative Ideas in Education, 2 (3), 409–418, 2016.
- [43] Soni, A.; Mathur, R. and Kumar, K.: Study on particle size distribution and its effects on shrinkage, porosity and bulk density of tri—axial porcelain tiles. Indian Journal of Research, 4 (5), 58–60, 2015.
- [44] Teo, P.T.; Seman, A.A.; Basu P. and Sharif N.M.: Characterization of EAF steel slag waste: the potential green resource for ceramic tile production. 5th International Conference on Recent Advances in Materials, Minerals and Environment (RAMM) & 2nd International Postgraduate Conference on Materials, Mineral and Polymer (MAMIP), 4—6 August 2015. Elsevier, Procedia Chemistry, 19, 842 846, 2016.
- [45] The American Ceramic Society: Kiln firing chart: Pottery making illustration, 2005. http://www.ceramicartdaily.net/PMI/KilnFiringChart.pdf. (Accessed September 13, 2016).
- [46] Viruthagiri, G.; Gobi, R. and Rajamannan, B.: Mechanical properties related to the use of Glass waste as a raw material in porcelain stoneware tile mixtures. Recent Research in Science and Technology, 1 (2), 52–57, 2009.
- [47] Zabotto, F.L.; Gualdi, A.J. and Eiras, J.A.: Influence of the sintering temperature on the magnetic and electric properties of NiFe<sub>2</sub>O<sub>4</sub> ferrites. Materials Research, 15(3), 428–433, 2012.



ISSN: 2067-3809

copyright © University POLITEHNICA Timisoara, Faculty of Engineering Hunedoara, 5, Revolutiei, 331128, Hunedoara, ROMANIA http://acta.fih.upt.ro